

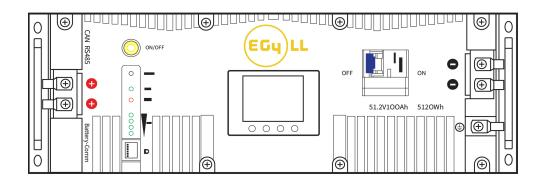
EG4®-LL 48V

100AH Battery

5.12 KWH Storage Capacity

10-Year Warranty

UL 1973 Listed ETL Conforms to UL 9540A



19 in. (48.2 cm)

Our EG4-LL batteries offer second to none performance and longevity. Get peace of mind knowing our batteries are designed to last for more than 7000 deep charge and discharge cycles and have a life cycle of more than 15 years

with an 80% depth of discharge daily.

On-board LCD Touch Screen


Easy to see BMS monitoring, and selectable closed-loop communications with EG4, Schneider, Sol-Ark, Victron, Growatt, Megarevo, Luxpower, and Deye inverters.

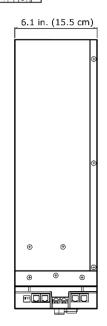
Dual On-board Fire Arrestors

Offer fail-safe operation in high-risk environments and protect against rare hardware failure on high voltage solar charge controllers.

Parallel up to 64 Batteries

For maximum power, our 6 DIP switch option allows you to have 327.6 kWh while preserving BMS communications.









EG4®-LL 48V

100AH Battery

Parameter	BMS		Recommended Setting on System	
Voltage	51.2V		/	
Capacity	100Ah		/	
Charging Voltage (Bulk/Absorb)	56.8V		56.2V (+/-0.2V)	
Float	/		54V (+/-0.2V)	
Low DC Cutoff	44.8V		47-45.6V (start high, lower as needed)	
Charging Current	100A (Max. continuous)		30-50A	
Discharging Current	100A (Max. continuous)		90A	
Environmental Parameters				
Charging Range	32° – 113°F (0°C to 45°C)			
Discharging Range	-4°F — 122°F (-20°C to 50°C)			C to 50°C)
Storage Range	-4°F — 122°F (-20°C to 50°C)			
Charging/ Discharging Parame	ters			
Charge	Spec	Dela	ау	Recovery
Cell Voltage Protection	3.8V	1 se	ec	3.45V
Module Voltage Protection	60.0V	1 sec		55.2V
Over Charging Current 1	>102A	20 sec		/
Over Charging Current 2	≥120A	3 se	ec	/
Temperature Protection	<23°F or >158°F <-5°C or >70°C	1 sec		>32°F or <140°F >0°C or 60°C
Discharge	Spec	Delay		Recovery
Cell Voltage Protection	2.3V	1 sec		3.1V
Module Voltage Protection	44.8V	1 sec		48V
Over-Charging Current 1	>102A	30 sec		60 sec
Over-Charging Current 2	>150A	3 sec		60 sec
Short Circuit	>300A	<0.1	mS	
Temperature Protection	<-4°F or >167°F <-20°C or >75°C	1 sec		>14°F or <149°F >-10°C or <65°C
PCB Temp Protection	>221°F (>105°C)	1 se	ec	@ <176°F (<80°C)





EG4®-LL 48V

100AH Battery

General Specifications						
Parameter	9	Spec	Condition			
Cell Balance	120mA	Passive Balance	Cell Voltage Difference >40mV			
Temperature Accuracy	3%	Cycle Measurement	Measuring Range -40°F – 212°F (- 40°C – 100°C)			
Voltage Accuracy	0.5%	Cycle Measurement	For Cells & Module			
Current Accuracy	3%	Cycle Measurement	Measuring Range -200A - 200A			
SOC	5%	/	Integral Calculation			
Power Consumption	Sleep & Off Mode	<300uA	Storage/Transport/Standby			
Power Consumption	Operating Mode	<25mA	Charging/Discharging			
Communication Ports	RS4	85/CAN	Can be customized			
Maximum Modules in Series	1					
Maximum Modules in Parallel	64					
Physical Specifications						
Dimensions (H×W×D)	6.1 in.×19 in.×17.4 in. (15.5 cm×48.2 cm×44.2 cm)					
Weight	99.6 lbs. (45.2 kg)					
Standards and Certifications						
Module	ETL Listed to UL Standard 9540A:2019					
Cell	UL:1973					





